

Product Data Sheet GW70405NP

70 RT HP Range



70 RT HP is a complete offer of rotary isolator switches from 16 A to 160 A, available in boxes both in insulating material and aluminium, in control or emergency versions, compatible with the main applications for residential, tertiary and industrial contexts.

DC versions for photovoltaic applications are also available from 16 A to 40 A in insulating box.

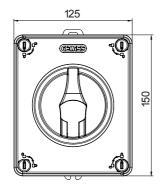
The series is completed with versions for board from 16 A to 1000 A and for DIN rail fixing from 16 A to 63 A, which can be equipped with auxiliary contacts.

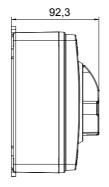
The devices have been designed to reduce wiring time, facilitate installation and guarantee the maximum safety and robustness even in the most demanding conditions.

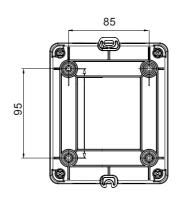
ELECTRICAL CHARACTERISTICS	_	FUNCTIONAL CHARACTERISTICS	-
Circuit breaker	Rotary isolator	Version	Enclosed
Rated current (A)	32	Material	Insulating
No. of poles	3P+N	Туре	Control
Rated insulation voltage Ui (Vac)	690	Knob colour	Black
Rated operational current AC-21A (415 V) (A	32	Lockable	YES (max. 3 locks in ON and OFF)
Rated operational current AC-22A (415 V) (A	32	IP degree	IP66/IP67/IP69
Rated operational current AC-23A (415 V) (A	32	Mechanical resistance	IK08
Conditional short circuit current Icc (415 V) (k	A) 10	Protection against indirect contact	Double insulation
Cable section	1-10 mm²	Operating temperature	-25 +60 °C
ACCESSORIES	-	Cable entries on top	2 x M20/M25 knock-outs
Type of accessory	Max. 2 auxiliary contacts (1 per side)	Cable entries on bottom	2 x M20/M25 knock-outs

BEHAVIOUR WITH CHEMICAL AND ATMOSPHERIC AGENTS												
Saline solution	Acids		Bases		Solvents			Mineral	UV			
	Concentrated	Diluited	Concentrated	Diluited	Hexane	Benzol	Acetone	Ethyl alcohol	oil	rays		
Resistant	Limited resistance	Resistant	Not resistant	L <mark>imite</mark> d resistance	L <mark>imite</mark> d resistance	Not resistant	Not resistant	L <mark>imite</mark> d resistance	Resistant	Resistant		

DIMENSIONAL







TECHNICAL SYMBOLOGY

IP IK

IP66/IP67/IP69 IK0

STANDARDS/APPROVALS

